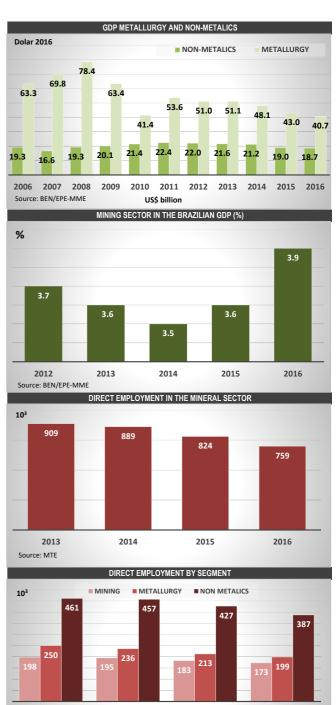


US\$ billion

Source: BEN/SGM



2013

Source: MTE

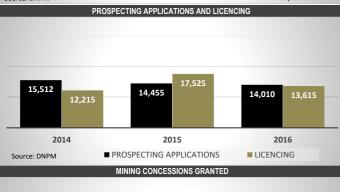
2014

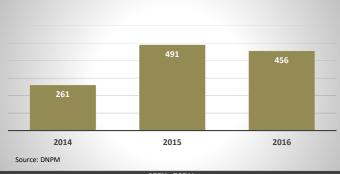
2015

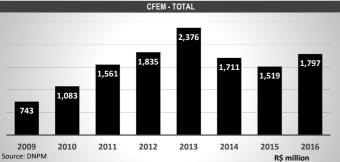
\*mining direct employment, was re-evaluated and excluded oil and natural gas.

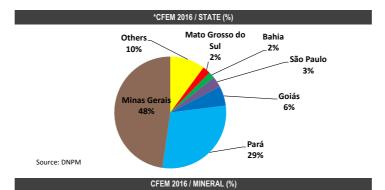
2016

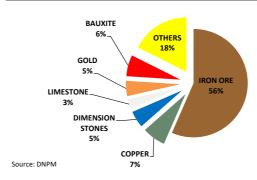












MINERAL SECTOR - 2016 (Selected products)			
Mining	Amount	Industry	Amount
Iron ore (Mt)	424.2	Steel	30,200
pellets (Mt)	46.2	Pig iron (market)	4,300
Gravel	n.d.	Castings	2,300
Bauxite (Mt)	39.2	Aluminium (kiloton)	793
Dimension Stones (Mt)	9.3	Fe-Mn (kiloton)	n.d.
Kaolin (Mt)	1.7	Zinc (kiloton)	284.5
Phosphate (Mt)	6.5	Fe-Si	n.d.
Agricultural limestone (Mt)	33.2	Copper (refined) (kiloton)	225.5
Copper (cont.) (kiloton)	337.6	Fe-Nb (kiloton)	-
Gold (ton)	n.d.	Cement	57,700
		Ceramic - wall & floor (Mm <sup>2</sup> )	n.d.

## MINISTRY OF MINES AND ENERGY - MME SECRETARIAT OF GEOLOGY MINING AND MINERAL TRANSFORMATION - SGM

Departament of Transformation and Mineral Tecnology - DTTM

# **MINERAL SECTOR BULLETIN 2017**

Mining & Mineral Transformation (Metallics and Non-metallics)

Last update: 12/19/2017

### Mineral Sector - Foreign trade performance 2016

The external trade of the mineral sector that encompasses mining (extractive industry, except oil and gas) and mineral transformation (metallic, non-metallic and inorganic chemical compounds) closed **2016** with a positive balance of **US\$ 18.1 billion** equivalent to US\$ 36,6 billion of exports and US\$ 18.5 billion of imports, showing a decline of 6% in relation to 2015, reflecting the cycle of devaluation of prices of the main commodities in the sector.

# Mining (extractive, except oil and gas)

Exports of the mining sector only in 2016 totaled **US\$** 17.4 billion equivalent to 47.5% of the total exports of the mineral sector and 9.4% of the Brazilian exports. The shipments of iron ore, the main export item of the sector, increased by 2.1%, from 366.2 million tons in 2015 to 374 million tons in 2016. However, the revenue generated from these sales decreased by 5.6%, due to the weak performance of pellet exports, which declined 42.5% and 53.7%, respectively, in volume and value. Exports of iron ore accounted for 76% of the mining products exported; 36% of the mineral sector and 7.2% of Brazilian exports in 2016.

Source: DTTM/SGM/MME.

#### MINISTÉRIO DE MINAS E ENERGIA

Available on the web at www.mme.gov.br Tel: 55 (61) 2032-5291